ASSEMBLY AND OPERATING INSTRUCTIONS

- 1. Connect the handle to either end of the axle which doubles as a fluid path, use a suitable thread sealant and tighten accordingly.
- 2. Connect the swivel on the opposite end of the axle as the handle, use a suitable thread sealant and tighten accordingly.
 - * See parts list image for orientation of swivel*
- 3. Attach outlet hose to the outlet fitting located in the hub, use a suitable thread sealant and tighten accordingly.
- 4. Attach supply hose to the hose reel swivel, use a suitable thread sealant and tighten accordingly.
- 5. Use 1/2" or 13 mm bolts when securing the hose reel to ceiling or wall.
- 6. The hose reel is ready for operation.

NOTE: THREAD SEALANT NOT INCLUDED

SAFETY PRECAUTIONS

- 1. Make sure incoming pressure does not exceed the rated pressure.
- 2. Use proper eye protection when assembling and using the hose reel.
- Assemble the hose reel on a clean workbench free of debris and moisture.
- 4. Use soap and water when checking for air leaks.
- 5. Keep children away from work area.

WARNING!

Exposure of skin directly to pressurized air or fluids could result in severe bodily injury!

Warning. Only **trained** and **qualified** personnel should install or replace the device.

Warning. De-pressurize prior to servicing.

Ref 300946 Rev L

General Pump
1174 Northland Drive • Mendota Heights, MN 55120
Phone: 651.686.2199 • Fax: 800.535.1745

www.generalpump.com • email: sales@gpcompanies.com



INDUSTRIAL Hose Reels

From General Pump

- Friction Brake
- Direct hand-crank rewind with locking mechanism
- Solid steel construction
- Durable powdercoat finish
- Full flow swivel Stainless swivel

DHRA50150 DHRA50300 DHRA50450

Operator's manual

Ref 300946 Rev. L 04-21



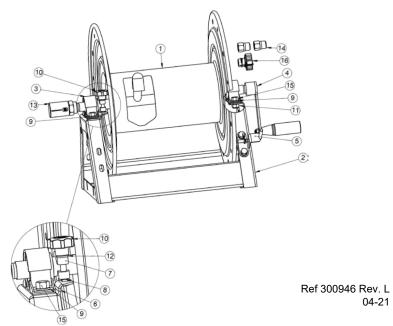




SPECIFICATIONS

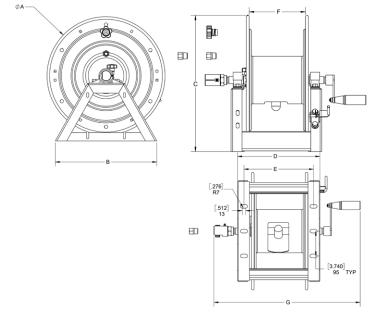
Model	3/8" Hose Capacity	5/8" Garden Hose Cap.	3/4" Garden Hose Cap.	Swivel Pressure Rating	Inlet	Outlet
DHRA50150	150 Ft.	125 Ft.	100 Ft.	5,000 PSI	1/2" NPT-F	1/2" NPT-F
DHRA50300	300 Ft.	225 Ft.	175 Ft.	5,000 PSI	1/2" NPT-F	1/2" NPT-F
DHRA50450	450 Ft.	335 Ft.	250 Ft.	5,000 PSI	1/2" NPT-F	1/2" NPT-F

MAXIMUM TEMPERATURE RATING: 250°F

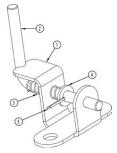


PARTS LIST

Item	Part No.	Description	QTY
	2103282	Assy, Hub & Flange, DHRA50450	
1	2103242	Assy, Hub & Flange, DHRA50300	1
	2103247	Assy, Hub & Flange, DHRA50150	1
	2103283	Frame, Hose Reel, DHRA50450	
2	2103243	Frame, Hose Reel, DHRA50300] 1
	2103248	Frame, Hose Reel, DHRA50150	
3	2640025	Pillow Block	2
4	2103244	Assy, Crank	1
5	2103245	Assy, Lock Pin	1
6	2540087	Bracket, Brake	1
7	2660268	Brake	1
8	2200103	Bolt, M8	1
9	2203413	Washer, Flat, M10	12
10	2660405	Knob, Brake	1
11	2203017	Nut, M10, Nylok, SST	6
12	2200013	Washer, M8, SS	1
13	DSW9012SS	Swivel 1/2" NPT-F Ball Bearing	1
14	2530112	Fitting, 1/2NPT-MX3/8NPT-F	2
15	2200104	Bolt, M10	6
16	D10032K	Fitting, GH-F 1/2" NPT-M, Filter & Spring	1

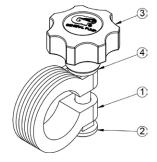


	Dimensions inches/mm						
	Α	В	С	D	E	F	G
DHRA50150	17.7/450	15.2/387	18.6/473.6	12.4/315	10.4/264	7.7/196	22.0/558
DHRA50300	17,7/450	15.2/387	18.6/473.6	17.5/445	15.5/394	12.8/326	27.0/688
DHRA50450	17.7/450	15.2/387	18.6473.6	23.0/585	21.2/539	18.3466	32.6/829



04-21

Lock Pin Repair Kit 2103245					
Item No.	Part Number	Description	QTY.		
1	2540085	Bracket, Lock	1		
2	2540086	Pin, Lock	1		
3	2720025	Spring, Lock Pin	1		
4	2200013	Washer, M8, SS	1		
5	2202033	Pin, Cotter, 2x20	1		



Brake Repair Kit 2103139						
Item No.	Part No.	Description	QTY.			
1	2660268	Brake	1			
2	2200103	Bolt, M8	1			
3	2660405	Knob, Brake	1			
4	2200013	Washer, M8, SS	1			

Ref 300946 Rev. L 04-21